



H

Available in 29, 38, 40 and 50 Gallon Tall – 30, 40 and 50 Gallon Short Gas Models

▶ 6-Year Limited Tank and Parts Warranty*

With ProtectionPlus™ the 6-Year Limited Tank Warranty Becomes 10 Years!

Guardian System™

- One-of-a-kind air/fuel shut-off device offers double protection
- Maintenance free no filter to clean
- · Standard replacement parts

Environmentally Friendly Burner

- Low NOx design for low nitrous oxide emissions Self-Cleaning
- EverKleen[™] patented system fights sediment build-up
- · Reduces fuel costs
- · Provides more hot water

Easy to Light

· No matches required

Energy Efficient

50

30

40

36

40

40

More hot water at low operating cost

Longer Life

· Patented magnesium anode rod design incorporates a special resistor that protects the tank from rust

High Altitude Compliant

 All models are certified for applications up to 6,000 feet above sea level. Some models are certified up to 10,200 feet above sea level. Check factory for listings Plus...

- Brass drain valve and temperature and pressure relief valve are included
- Meets or exceeds National Appliance Energy Conservation Act (NAECA) requirements

High Efficiency Models Feature:

- · High performance and lower operating cost
- Compliant with many gas utility incentive programs

*See Residential Warranty Certificate for complete warranty information.

Energy Factor and Average Annual Operating Costs based on D.O.E. (Department of Energy) test procedures. D.O.E. national average fuel rate natural gas \$1.218/therm; LP \$1.87/gallon.







	[DESCRIPTION	FEATURES				ROUGHING IN DIMENSIONS (SHOWN IN INCHES)									ENERGY INFO.		
T Y P E	GAL. CAP.	MODEL NUMBER	GAS IN THOUS. NAT.		RECOV G.P.H. 9 NAT.		FIRST HOUR DEL. G.P.H. NAT.	HT. TO VENT A	TANK HT. B	DIAM. C	HT. TO GAS CONN. D	VENT SIZE E	WATER CONN. CNTR. F	HT. TO SIDE T&P G	WATER CONN. H	SHIP. WT. (LBS)	ENERGY FACTOR NAT.	AVG. ANN. OPER. COST NAT.
TALL	40	PH2R40-40F	40	34	40.4	34.3	68	63-1/4	59-3/4	21	14-1/2	3	8	53-1/2	3/4	135	0.62	\$294
	50	PH2R50-40F	40	36	40.4	36.4	83	62-1/4	58-3/4	23	14-1/2	3	8	52-1/2	3/4	165	0.62	\$294
T A L L	29	P2-30F	32	30	32.3	30.3	50	59-3/4	56-3/8	16-1/8	14-1/2	3	8	50-3/4	3/4	100	0.62	\$294
	40	P40-36F1	36	-	36.4	-	67	61-1/2	58	17-3/4	14-1/2	3	8	53	3/4	120	0.59	\$309
	40	P2-40F1	38	32	38.4	32.3	73	61-3/4	58-3/8	18-1/8	14-1/2	3	8	52-1/4	3/4	120	0.59	\$309
	38	PH2-40F	40	34	40.4	34.3	68	61-1/2	57-3/4	19-3/4	14-1/2	3	8	52-1/4	3/4	125	0.60	\$304
	50	P2-50F1	38	36	38.4	36.4	90	61-1/2	58-1/4	20-1/8	14-1/2	3	8	51-3/8	3/4	130	0.58	\$315
	50	PH2-50-40F	40	36	40.4	36.4	82	61-1/2	58	21-3/4	14-1/2	3	8	52-1/2	3/4	150	0.58	\$315

58

46-1/4

50-1/2

49-3/8

50-1/2

49-3/4

21-3/4

19-3/4

20-1/8

20-1/8

22-1/4

23

14-1/2

14-1/2

14-1/2

14-1/2

14-1/2

14-1/2

4

3

3

3

3

3

8

8

8

8

8

8

52-1/2

40-1/4

42-3/4

44

44

44

3/4

3/4

3/4

3/4

3/4

3/4

150

98

135

130

130

158

0.58

0.61

0.62

0.59

0.59

0.59

\$315

\$299

\$294

\$309

\$309

\$309

40.4 SPECIFY LP GAS WHEN ORDERING. Add "P" suffix to the model number. Example: PH2R40-40PF.

36.4

50.5

30.3

40.4 36.4

36

34 36.4 34.3

36 40.4 36.4

36

40 ng/J NOx Compliant

PH2-50-50F

P2-30S-30F

P2R-40SF

PH2-40SF

P2-40SF

PH50SE

50

30

40


40

40

50


R

Ruud Guardian System Features...



Exclusive Combustion Shut-off System

Should a spill incident occur, the Guardian System shuts off the gas supply and the air supply preventing a sustained vapor burn in the combustion chamber.



81

50

72

72

72

84

62

49-3/4

53-7/8

52-3/4

53-7/8

54-1/4

Flame Arrestor Plate

A specially-designed flame arrestor prevents ignition of vapors outside the combustion chamber.



Maintenance Free

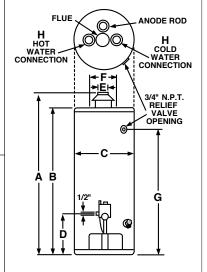
Superior air filtration prevents the flame arrestor from becoming clogged by lint, dust and oil.

These units are designed to meet or exceed ANSI (American National Standards Institute) requirements and have been tested according to D.O.E. test procedures and meet or exceed the energy efficiency requirements of NAECA, ASHRAE standard 90, ICC Code and all state energy efficiency performance criteria for energy consuming appliances.

Before purchasing this appliance, read important energy cost and efficiency information available from your supplier.



For more details, see form 101-7.



FORM NO. 101R-6 Rev. 14

In keeping with its policy of continuous progress and product improvement, Ruud reserves the right to make changes without notice.